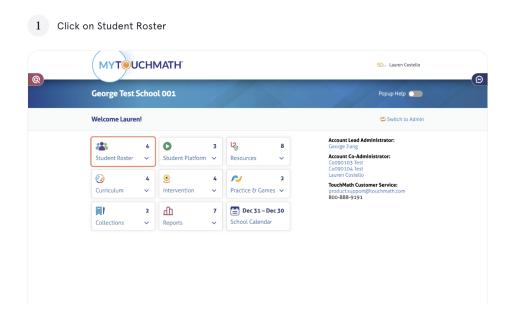
Student Roster

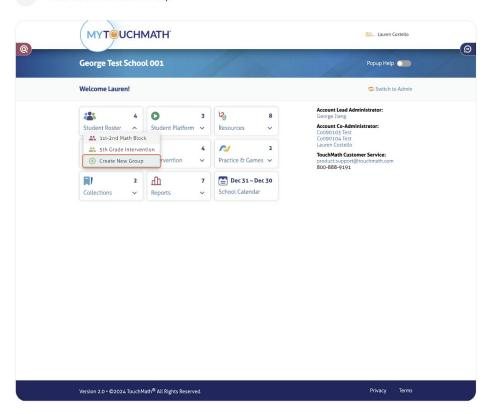
Create a Group

This guide shows educators and administrators how to create a group. A group organizes one or more students into a category. A group could be a small group of students who work together, students who are in the same grade that you work with one-on-one or in small groups, skill-based or intervention based, and/or based on setting or time of instruction.

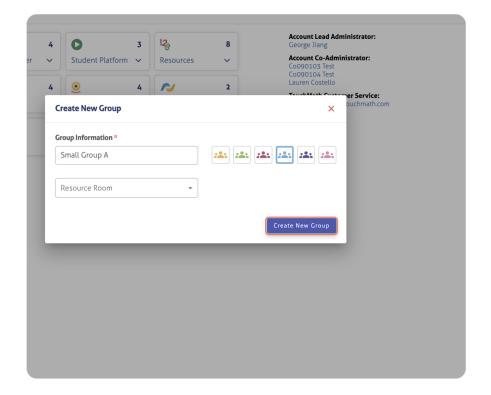




2 Click on Create New Group



3 Complete the required information to create a new group. After, click on Create New Group





4 After successfully creating a group, a green Group Created notification will appear

