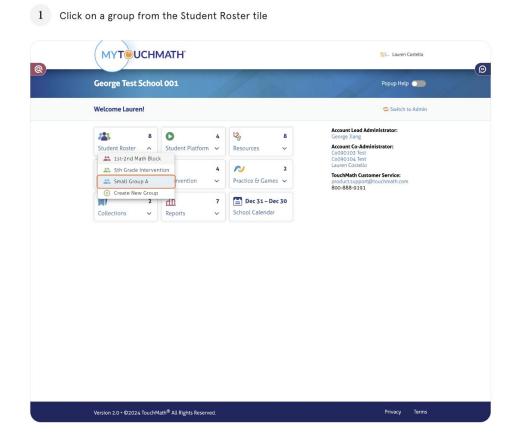
## Assigning Student Activity Sheets via the Student Roster

This guide shows educators and administrators how to assign student activity sheets via the student roster.

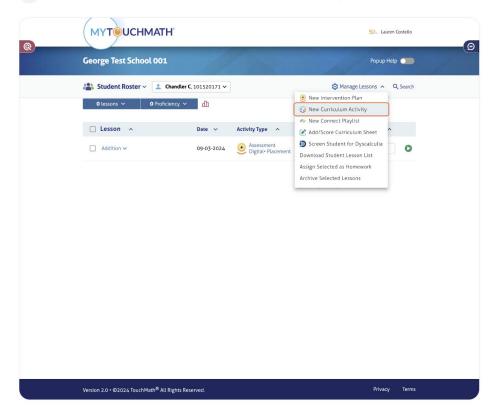




## 2 Click on the name of a student

MYTOUCHMA	ALH		50 Lauren Costello		
George Test School 0	01		Pop	oup Help 🦳	
🏝 Student Roster 🗸 🔮	Small Group A 🗸 🗸		⊗ Manage Group 👻 🚮	Group Reports	
Student Name \land	Student ID 🔨	DySc Assessed A	Proficiency ^	26	
Chandler C	101520171			ф 🧪	
🥑 Chesney C	08252021			ф 🖍	
🥑 Declan F	121520			dh 🧪	
🥑 Ivy J	555555	08-27-2024		dh 🧪	
🥑 Jenny T	1111111			ф 🖍	
Nick C	030288			ф 🧪	

3 Click on New Curriculum Activity from the Manage Lessons dropdown





## 4 Click on the TouchMath Grade and Unit from the dropdown list

MYTOUCHMATH"	Sharen Costello
George Test School 001	Popup Help 👝
Curriculum	Q, Search
Unit 1: Numbers & Operations Level 1 Unit 2: Numbers & Operations Level 1 Unit 2: Numbers & Operations Level 1 Unit 3: Numbers & Operations Level 3 Unit 4: Measurement, Geometry & Data Unit 4: Measurement, Geometry &	<ul> <li>Cluster</li> <li>Cluster</li> <li>Curriculum Sheets</li> <li>English Spanish</li> <li>Print Selected</li> <li>Assign Selected to Student </li> <li>Riseve Selected to Collection </li> <li>PRO Intervention</li> <li>Digital Skills Practice</li> <li>Progress Monitoring</li> <li>Download Spreadsheet</li> </ul>

5 Click on the Module from the dropdown list

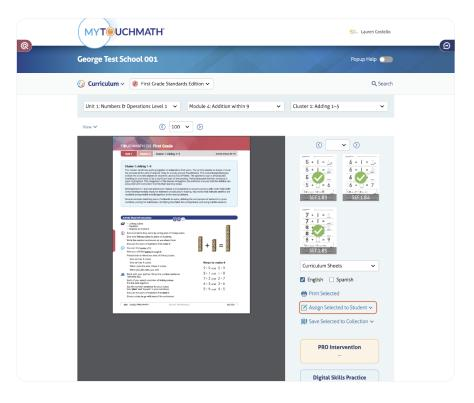
MYTOUC	HMATH		Se- Lauren Costello
George Test Sc	hool 001		Popup Help 🍎
🕢 Curriculum ~	First Grade Standar	ds Edition 🗸	Q Search
View V.	Operations Level 1  ( ) ( ) ( ) ( ) ( ) ( ) ( ) ( ) ( ) (	Module Module 1: Counting Module 2: TouchPoints Module 4: Addition within 9 Module 4: Addition within 9 Module 6: Nuthin 9 Unit Assessments	<ul> <li>Cluster</li> <li>Curriculum Sheets</li> <li>English   Spanish</li> <li>Print Selected</li> <li>Assign Selected to Student </li> <li>Ros Selected to Collection </li> </ul> PRO Intervention <ul> <li>Prigital Skills Practice</li> <li>Progress Monitoring</li> <li>Download Spreadsheet</li> </ul>



6 Click on the Cluster from the dropdown list

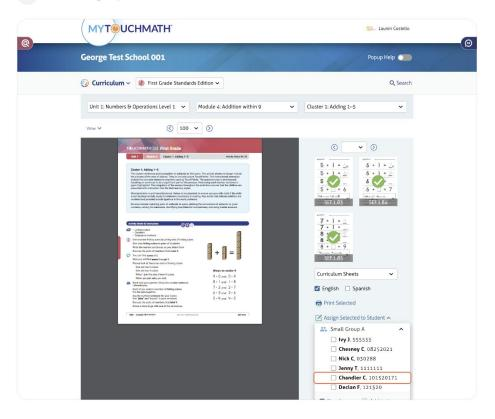
George Tes	t School 001	Popup Help 🕥
🕢 Curriculur	n 🗸 🗶 First Grade Standards Edition 🗸	Q, Search
Unit 1: Numbe	ers & Operations Level 1 👻 Module 4: Addition within 9	V Cluster
View 🗸	© 97 <b>v</b> 📎	Cluster 1: Adding 1-5
	Addition within 9 Test Index March Dealer Company Comp	Cluster 2: Adding 6–9 Module Posttest Module Wrap-Up
	<ul> <li></li></ul>	<ul> <li>English Spanish</li> <li>Print Selected</li> <li>Assign Selected to Student ~</li> <li>Save Selected to Collection ~</li> </ul> PRO Intervention Digital Skills Practice

7 Click on the Student Activity Sheets to select and assign to a student. Click on the Assign Selected to Student dropdown

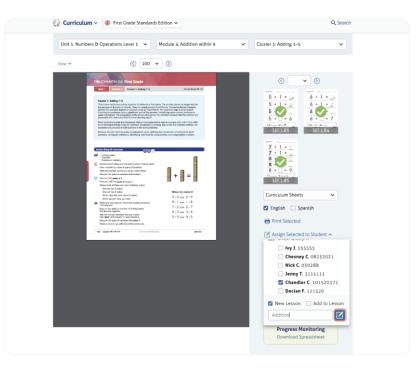




8 Select the group and check the box or boxes to select students



9 If you are creating a new lesson with the selected Student Activity Sheets, check the box New Lesson and add a name for the lesson. If you are adding the selected Student Activity Sheets to an existing lesson, check the box Add to Lesson and select the lesson





10 After successfully assigning Student Activity Sheets to a student account, a green Assigned to Student notification will appear. Select whether or not to print the Student Activity Sheets now or later

🕢 Curriculu	m 🗸 🔞 First Grade Standards Edition 🗸	Q Search
Unit 1: Numb	ers & Operations Lev	: Adding 1–5 🗸 🗸
View 🗸	<ul><li>100 v</li></ul>	
	<section-header><section-header><section-header><section-header></section-header></section-header></section-header></section-header>	Image: second system   Image: second system

